

**Visual Recognition Standards Guide** FOR GRAIN COMMODITY SAMPLING & ASSESSMENT Issued 1<sup>st</sup> August 2022



#### Visual Recognition Standards Guide. Issued 1st August 2022

Grain Trade Australia (GTA)

#### Disclaimer:

The photographs and illustrations reproduced in this Guide are produced to supplement the Grain Trade Australia Commodity Trading Standards and for the purpose of facilitating the trade of the depicted commodities, within Australia.

These images may not be used in part or full for commercial use without the expressed permission of the Grain Trade Australia Trading Standards Committee.



### **TABLE OF CONTENTS**

#### Introduction

Document Calibration Printer Calibration

#### BARLEY

#### Varietal Identification **Common Defects** Sprouted Dark Tipped (Germ End Stained-WA) Shot Skinnings (Skinned-WA) Cleaved (front, back and side) Distorted Dry Green or Sappy Broken Heavily Discoloured-WA Pink Fungal Staining Field Fungal (Spotted/Field Fungi Affected-WA) Severely Damaged inc. Fusarium (except WA) Coloured Aleurone Layer (Blue or Black) Insect Damaged Pickling Compounds or Artificial Colour (Pickled Barley-WA)

#### CANOLA

#### **Common Defects**

Broken or Split

Sprouted

Heat Damaged

Weather Damaged

Mould

Frost Damaged

Green Seeds

#### 1 CHICKPEAS, DESI

#### 2 Common Defects

- **3** Severely Damaged Broken, Chipped, Loose Seed Coat and Split Insect Damaged
- Hail Damaged
- 5 Sprouted
- 6 Shrivelled and Wrinkled
- 6 Green

8

8

11

- Pickling Compounds or Artificial Colouring
   Poor Colour
- Poor Colour
- 7 Stained and Weather Damaged
  7 Fungal Affected (e.g. Ascochyta)
- 7 Fungal Affected (e.g. Ascochyta)8

#### CHICKPEAS, KABULI

#### **Common Defects**

- 9 Poor Colour
- 9 Insect Damaged
- Broken, Chipped, Loose Seed Coat and Split
- 11 Severely Damaged
- 11 Sprouted
  - Shrivelled and Wrinkled

#### FABA BEANS

# **Common Defects** Severely Damaged Shrivelled and Wrinkled Sprawted

- 13 Sprouted
- 13 Insect Damaged
- Broken, Chipped, Loose Seed Coat and Split
- Poor Colour
- 14 Green
  - Fungal Affected (e.g. Ascochyta)



#### FABA BEANS (continued...)

Stained and Weather Damaged Pea Seed Borne Mosaic Virus

#### LENTILS, RED

#### **Common Defects**

Shrivelled and Wrinkled Broken, Chipped, Loose Seed Coat and Split Insect Damaged Sprouted Severely Damaged Poor Colour Seed Coat Poor Colour Kernel - Dehulled Lentil Blonde Kernel Fungal Affected Stained and Weather Damaged Contrasting Colours


#### LUPINS, ANGUSTIFOLIUS

#### **Common Defects**

Broken, Chipped, Loose Seed Coat and Split Manganese Deficiency Shrivelled and Wrinkled Insect Damaged Poor Colour (Discoloured-WA) Phomopsis Bitter Dark (Bitter Variety-WA) Severely Damaged Sprouted Pickling Compounds or Artifical Colour

#### MAIZE, FEED

	MAIZE, FEED
31	Common Defects
32	Heat Damaged / Bin Burnt
	Broken
	Insect Damaged
34	Sprouted
34	Storage Mould
35	Fungal Affected
36	Dead
36	Pickling Compounds or Artificial Colouring
36	Field Fungi
37	Kernel Red Streak
37	
37	OATS
38	Common Defects
38	Severely Damaged
39	Field Fungi (Spotted Mould Affected-WA)
	Stained Grains (Heavily Discoloured-WA) inc. Septoria
	Stained Groats
41	Insect Damaged
41	Sprouted
41	Damaged Grains
42	Dry Green or Sappy
42	Shot
43	
43	PEAS, FIELD
43	Common Defects
44	Severely Damaged
44	Broken, Chipped, Loose Seed Coat and Split
44	Shrivelled and Wrinkled
	Sprouted
	Insect Damaged
	Poor Colour



#### SORGHUM

Common Defects		
Severely Damaged	59	
Insect Damaged	59	
Sprouted	59	
Mould	60	
Field Fungi	60	
Honeydew	61	
Sorghum Ergot	61	

### WHEAT

Durum	63	
Durum Identification		
Vitreous Kernels	63	
Common Defects	64	
Pink Stained	64	
Stained	64	
Insect Damaged	64	
Distorted	65	
Sprouted	65	
Dry Green or Sappy	65	
Field Fungi	66	
Severely Damaged	66	
White Grain Disorder / Head Scab	67	
Ball Smuts	68	
Pickling Compounds / Artificial Colouring (Pickled Wheat-WA)	68	



### **INTRODUCTION**

#### **Defective Grains**

This guide is produced to assist samplers and assessors of grain in the determination of defective grains which are covered by the Grain Trade Australia (GTA), Australian Oilseeds Federation (AOF), and Pulse Australia Standards.

All images in this guide (unless otherwise identified) are defective. These photographs depict the minimum standard for a grain to be assessed as defective. If a grain defect does not meet the physical attributes depicted in the photograph, it is to be assessed as sound.

Pictures shown at this size are an approximate size of the original grain only.

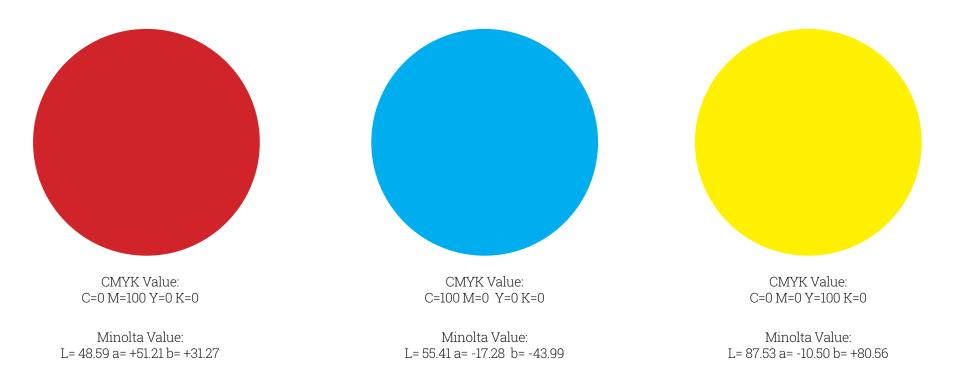
These pictures are enlarged to assist in illustration of the defect.

#### Calibration

A calibration sheet is provided for those who are downloading and printing these guides. Careful calibration of these photographs is vital as monitors and printers may vary.

Issued: 1<sup>st</sup> August 2022

### **DOCUMENT CALIBRATION**




NOTE: The hardware (monitor, graphics card, etc.) used to display the images in Inspector Standardisation content influences the appearance of the images. As a result the images may have a slightly different appearance when viewed on different makes/models of computer and display. These images where created using a Dino-Lite Pro AM-413T, calibrated LCD display with 1680x1050, 32 Bit, 60 Hz resolution and the following calibration settings:

	Brightness: 0	Contrast: 50	Gamma: 1.0	Hue: 0	Saturation: 0		
The VRSG should be viewed using a computer with digital video (DVI) output and an EIZO CG19, EIZO S1921, EIZO S1932, EIZO S1961, or EIZO CE210W display.							
Paper Type for Printing: Brand	: Office Elements	GSM: 80gsm	Colour	White			
Laminate material:	Brand: OfficeMax 125 N	Aicron laminating pouc	hes Re-Ord	er Code: 1950630			
Disclaimer: The mention of firm names or trade products does not imply that they are endorsed or recommended.							

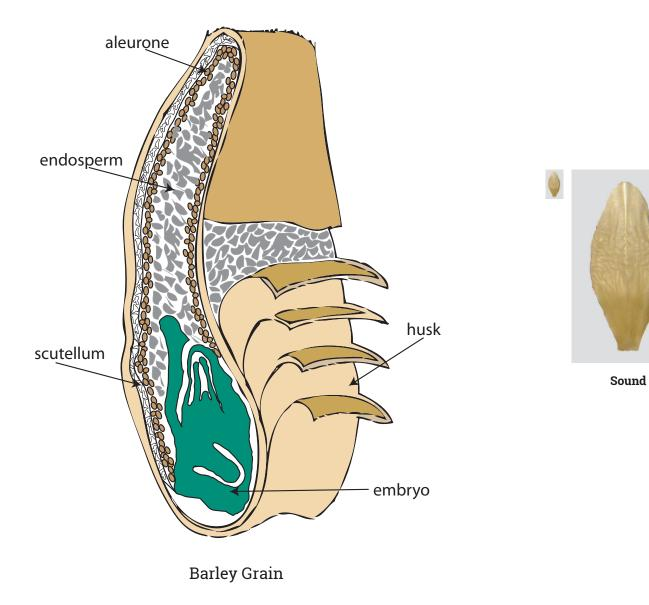
Issued: 1<sup>st</sup> August 2022

### **PRINTER CALIBRATION**



Disclaimer: The mention of firm names or trade products does not imply that they are endorsed or recommended.







### **BARLEY: VARIETAL IDENTIFICATION**

**Definition:** The main characteristic used in identifying barley varieties is the length of the hairs on the Rachilla. The Rachilla is white in colour and found running along the grain furrow from the germ end. There are two main types of Rachilla hair length, long hairs and short woolly hairs.

Oxford

Rosalind

Scope (Cl.)

Shepherd

**Common Varieties include:** 

Banks

Baudin Beast (AGT)

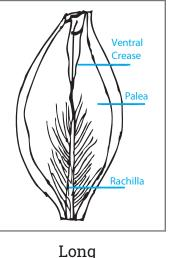
Bottler

Compass Fairview Fathom Grout Kiwi

Leabrook Maximus CL

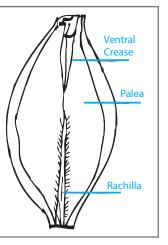
Bass





Long





**Common Varieties include:** 

Buff Commander Fleet Australia Flinders Gairdner GrangeR Hindmarsh La Trobe Laperouse LG Alestar (RGT) Planet Schooner Spartacus (Cl.) Urambie Westminster Awn End of Grain



Dorsal (Back) Ventral (Front)

Germ End of Grain

Short

### **BARLEY: COMMON DEFECTS**

#### Sprouted

**Definition:** Sprouted grains are those with any visible evidence of the shoot or root system beginning to emerge from the germ.



#### Shot

**Definition:** Grains exhibiting the following outward signs of having commenced germination are classified as Shot:

- Opening of the grain at the germ end and/or
- The husk has 'tramlines' on both sides where the husk has begun to lift on each side on the back of the grain at the germ end.



"tramlines"

#### Dark Tipped (Germ End Stained-WA)

**Definition:** Grains exhibit a distinct brown to black discolouration. This mainly occurs at the germ end of the grain, however in severe cases it may progress to other parts of the grain. Discolouration originating at the awn end is not Dark Tipped, refer to Severely Damaged. Dark tipping equal to or greater than 1mm is classified as defective grain.

Note: image represents the minimal level of intensity of colour and 1mm length.



#### Issued: 1st August 2022

### **BARLEY: COMMON DEFECTS**

#### Skinnings (Skinned-WA)

Definition: Damage to the protective husk of the barley. Usually caused by mechanical damage to the grain during harvesting.

Each grain exhibiting one or more of the following characteristics is assessed as a skinned grain -

- Skinning 1/3 or more of the total surface area of the husk is missing.
- Germ Exposed The husk is removed from the germ end of the grain or been damaged other than Shot or Sprouted or the germ itself has been removed.
- Kernels may or may not be dark under the husk.



Dorsal (Back)

Ventral (Front)

Germ Exposed Dark Under Husk

### Cleaved (front, back and side)

**Definition:** Refers to any damage to the grain exposing the white endosperm. Any visible cleaving is considered defective. It includes but is not limited to -

- A split along the crease or a split down the back, front or side of the grain exposing the white endosperm.
- Grains that are swollen but smaller in size than normal, are sometimes fused in groups of 2 or 3 and are split to reveal the inner endosperm (sometimes identified as hormonal damage).

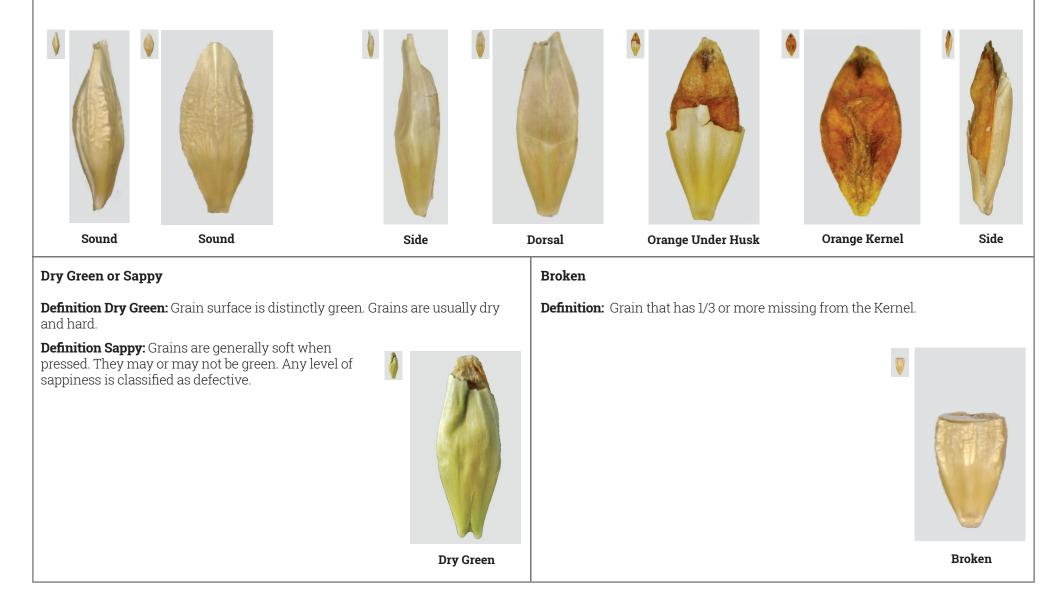


Issued: 1st August 2022

### **BARLEY: COMMON DEFECTS**

#### Distorted

**Definition:** Grain which is collapsed on the dorsal side. Grains may also appear orange in colour.



### **BARLEY: COMMON DEFECTS**

#### Heavily Discoloured-WA

Definition: Staining is dark in appearance. Usually affects more than the germ end.



#### **Pink Fungal Staining**

**Definition:** Orange, pink to red discolouration found anywhere on the surface. Grains appear healthy otherwise.



#### Field Fungi (Spotted/Field Fungi Affected-WA)

Definition: Refers to individual kernels -

- Seed coat has the appearance of black spotting occurring anywhere on the grain. Coverage greater than approximately 10% of the grain surface is considered defective, otherwise classified as sound.
- Grey surface discolouration of the kernel.



Black Spotting

**Black Spotting** 

**Grey Discolouration** 

### **BARLEY: COMMON DEFECTS**

#### Severely Damaged inc. Fusarium (except WA)

Definition: Damage to the grain causing it to become severely discoloured. A grain exhibits one or more of the following characteristics -

#### Burnt / Heat Damaged:

Heat Damaged or Burnt refers to those kernels that have become discoloured. Affected grains appear dark brown, or in severe cases, blackened. May also appear discoloured under the husk on the kernel.

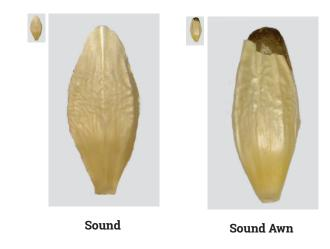
#### <u>Mould:</u>


Affected grains appear discoloured and visibly affected by mould.

#### Diseased / Other Serious Visual Defects:

Refers to those kernels that have become significantly discoloured and/or have a serious visual defect that is not otherwise listed in these Standards. It includes grains affected by Fusarium (except WA).

Does not include Field Fungi affected grains, refer to Field Fungi.





### **BARLEY: CONTAMINANTS/DEFECTS**

#### Coloured Aleurone Layer (Blue or Black)

**Definition:** Grains which have a coloured aleurone layer in the kernel. The colour is generally blue or black.

It includes any blue or black colour to any degree that is obvious under the bran layer.

Also includes black hulled varieties.



#### **Blue Aleurone Layer**

Black Hulled

#### Insect Damaged

**Definition:** Any visible insect damage penetrating through to the white endosperm.



Pickling Compounds or Artificial Colour (Pickled Barley-WA)

Definition: An unnatural surface colour and/or colour that rubs off. Any grains that are artificially coloured, regardless of intensity, are defective.


Note: These photographs are to illustrate artificial colours and appearance only. A **nil tolerance** applies to any pickling compounds/contaminants, regardless of intensity or coverage or colour.



## CANOLA



Sound



### **CANOLA: COMMON DEFECTS**

#### **Broken or Split**

**Definition:** All hulls, kernels or parts thereof, not otherwise damaged shall be classified as split or broken seed (except fines classified as Impurities). Any level of damage is classified as defective. This includes Insect Damaged.


#### Heat Damaged

**Definition:** Seeds and pieces of seed that are materially discoloured and damaged by heat. Seeds may have a heated odour or a brown powdery appearance when crushed.





Sound Crushed



Defecti



Sprouted

**Definition:** The seed coat has split and the primary root has emerged. This includes early and any further advanced stage of growth of the primary root. Includes grains where the primary root has been knocked off during the harvesting or handling process.

#### Weather Damaged

**Definition:** Weather damaged seeds are classified under Damaged Seeds. Weather damaged seeds are those that have been subjected to rain during the matuation phase to the extent they have become Weather Damaged. When seeds are crushed, they may have a grey washed out appearance and a chalky texture.





Sound Crushed



**Defective Crushed** 

### **CANOLA: COMMON DEFECTS**

#### Mould

**Definition:** Seeds may appear discoloured, rotten, swollen and soft, feel spongy under pressure, show the presence of fungal spores or visibly affected by mould on the seed coat. Includes Field Fungi seeds.

#### **Green Seeds**

Definition: Green seeds are those that are distinctly green when crushed. Seeds that are yellow-green are not considered green.




**Frost Damaged** 

**Definition:** Frost damaged seeds are included in Impurities.

**Sound Crushed** Yellow or Yellow-Green when crushed **Defective Crushed** Green Seed – distinctly green when crushed

## **CHICKPEAS, DESI**



Sound



#### **Severely Damaged**

Definition: Damage to the grain causing it to become severely discoloured. A grain exhibits one or more of the following characteristics -

#### <u>Burnt / Heat Damaged:</u>

Heat Damaged or Burnt refers to those grains that have become severely discoloured. Affected grains appear dark brown, or in severe cases, blackened.

#### <u>Mould:</u>

Affected grains appear discoloured and visibly affected by mould.

#### Diseased / Other Serious Visual Defects:

Refers to those grains that have become significantly discoloured and/or have a serious visual defect that is not otherwise listed in these Standards.



Sound -Refer Stained and Weather Damaged.



Heat Damaged

Mould

Mould



#### Broken, Chipped, Loose Seed Coat and Split

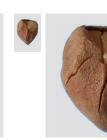
Definition: Breakage, cracking, peeling or splitting of the seed coat or chipping and splitting of the kernel in various forms as follows -

#### Seed Coat:

- Split Seed Coat A split in the seed coat running more than half the entire length or across the entire width on one or both sides.
- Skin Damaged A hole in the seed coat where more than 20% of the seed coat on any one side is missing.
- Loose Seed Coat (Peeling) Where the seed coat is visibly falling off the kernel to any extent and not adhering tightly to the kernel.
- Missing Seed Coat Where the entire seed coat is missing but the kernel remains intact.







Loose Seed Coat (Peeling)



**Missing Seed coat** 

#### <u>Kernel:</u>

- Chipped (Scratched) A part of the kernel is damaged or removed.
- Broken A split kernel with the seed coat still attached.
- Split A split kernel with no seed coat attached.



Issued: 1<sup>st</sup> August 2022

### **CHICKPEAS, DESI: COMMON DEFECTS**

#### **Insect Damaged**

**Definition:** Any visible insect damage to the grain is to be classified as defective.

#### Sprouted

**Definition:** The seed coat has split and the primary root has emerged. This includes early and any further advanced stage of growth of the primary root. Includes grains where the primary root has been knocked off.





**Definition:** Damage to the seed coat or kernel. Damage to the seed coat can appear as bruising (darkening) or in more severe cases splitting of the seed coat. This may cause discolouration and damage to the kernel. Damage to the kernel can vary from bruising (darkening) to physical damage such as crushing of the entire kernel.



#### Shrivelled and Wrinkled

**Definition:** Visible damage to the seed coat or size and shape of grain whereby the grains are severely distorted and/or shrunken. Seed coats may show a level of discolouration depending on the extent of damage. Grains are often smaller than the majority in the sample.



#### Green

Definition: Green is included in Poor Colour.

#### Seed Coat:

Seed coat appears green. More than a slight greenish tinge must be present on the seed coat to be classified as defective.

Where any greenish tinge is present on the seed coat, it is recommended the kernel also be inspected.

#### <u>Kernel:</u>

Any level of green is classified as defective.






Green Kernel

#### **Pickling Compounds or Artificial Colour**

**Definition:** An unnatural surface colour and/or colour that rubs off. Any grains that are artificially coloured, regardless of intensity, are defective.

**Note:** These photographs are to illustrate artificial colours and appearance only. A **nil tolerance** applies to any pickling compounds/contaminants, regardless of intensity or coverage or colour.



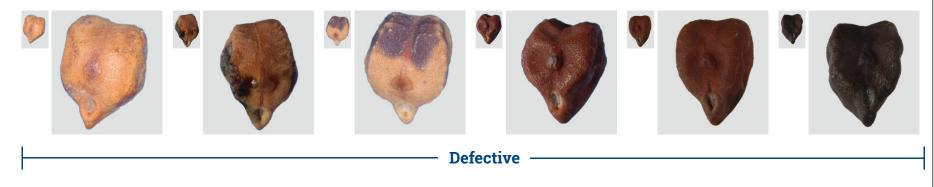
#### **Poor Colour**

Definition: Green is included in Poor Colour. Stained and Weather Damaged is included in Poor Colour. Fungal Affected is included in Poor Colour.

#### Seed Coat:


Seed coats vary from dark brown to black, but may be depicted by other colours. Seed coats may be similar in appearance to various other defects such as Severely Damaged.

Where any poor colour is present on the seed coat, it is recommended the kernel also be inspected.



#### <u>Kernel:</u>

Any level of discolouration on the kernel is classified as defective.

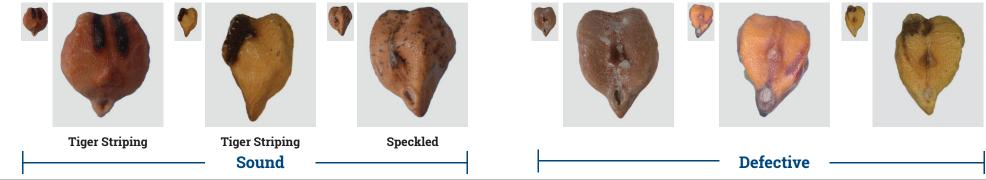


#### **Stained and Weather Damaged**

Definition: Stained and Weather Damaged is included in Poor Colour.

A general term used to describe visible damage to the seed coat that may or may not otherwise be defined or be distinguishable from other defects in the Standards. Seed coats may be discoloured or altered in size or shape. Weather Damage may also lead to a Loose Seed Coat or Shrivelled and Wrinkled.

Any degree of Tiger Striping or Speckled is not considered Poor Colour, but is considered sound. Tiger Striping or Speckling on the kernel is to be classified as Poor Colour Kernel.



#### Fungal Affected (e.g. Ascochyta)

Definition: Fungal Affected is included in Poor Colour.

Lesions are generally visible to the naked eye and appear intense dark brown to black. The lesion may be similar in colour to Severely Damaged or Stained and Weather Damaged.

Any lesion of any size is permitted provided it is not also present on the kernel. If the lesion is greater than approximately 20%, but does not penetrate to the kernel the grain is classified as Stained and Weather Damaged.









Ascochyta lesion on kernel

Ascochyta lesion

Ascochyta lesion

### CHICKPEAS, KABULI



Sound

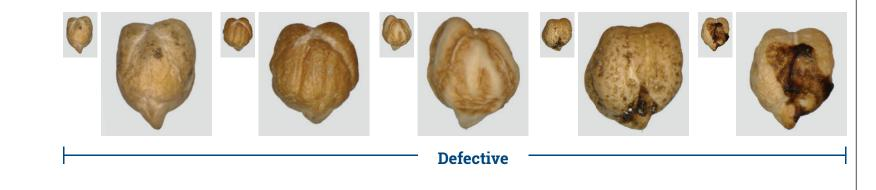


### CHICKPEAS, KABULI: COMMON DEFECTS

#### **Poor Colour**

**Definition:** Seed coats vary from dark brown to black, but may be depicted by other colours. Seed coats may be similar in appearance to various other defects such as Severely Damaged.

Where any poor colour is present on the seed coat, it is recommended the kernel also be inspected.



#### **Insect Damaged**

Definition: Any visible insect damage to the grain is to be classified as defective.



### CHICKPEAS, KABULI: COMMON DEFECTS

#### Broken, Chipped, Loose Seed Coat and Split

Definition: Breakage, cracking, peeling or splitting of the seed coat or chipping and splitting of the kernel in various forms as follows -

#### Seed Coat:

- Split Seed Coat A split in the seed coat running more than half the entire length or across the entire width on one or both sides.
- Skin Damaged A hole in the seed coat where more than 20% of the seed coat on any one side is missing.
- Loose Seed Coat (Peeling) Where the seed coat is visibly falling off the kernel to any extent and not adhering tightly to the kernel.
- Missing Seed Coat Where the entire seed coat is missing but the kernel remains intact.





**Skin Damaged** 



Loose Seed Coat

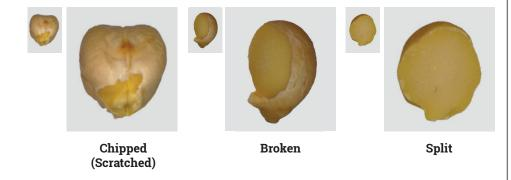
(Peeling)



**Missing Seed coat** 

#### Kernel:

- · Chipped (Scratched) A part of the kernel is damaged or removed.
- Broken A split kernel with the seed coat still attached.
- Split A split kernel with no seed coat attached



#### Issued: 1<sup>st</sup> August 2022 **CHICKPEAS, KABULI: COMMON DEFECTS**

#### **Severely Damaged**

**Definition:** Damage to the grain causing it to become severely discoloured. A grain exhibits one or more of the following characteristics:

#### Burnt / Heat Damaged:

Heat Damaged or Burnt refers to those grains that have become severely discoloured. Affected grains appear dark brown, or in severe cases, blackened.

#### Mould:

Affected grains appear discoloured and visibly affected by mould.

#### Diseased / Other Serious Visual Defects:

Refers to those grains that have become significantly discoloured and/or have a serious visual defect that is not otherwise listed in these Standards.



Mould

#### Sprouted

**Definition:** The seed coat has split and the primary root has emerged. This includes early and any further advanced stage of growth of the primary root. Includes grains where the primary root has been knocked off.

#### Shrivelled and Wrinkled

**Definition:** Visible damage to the seed coat or size and shape of grain whereby the grains are severely distorted and/or shrunken. Seed coats may show a level of discolouration depending on the extent of damage. Grains are often smaller than the majority in the sample.



Defective

## **FABA BEANS**

\*\*Where applicable, Broad Beans should be assessed using Faba Bean visual images.



Sound



#### Severely Damaged

Definition: Damage to the grain causing it to become severely discoloured. A grain exhibits one or more of the following characteristics -

#### Burnt / Heat Damaged:


Heat Damaged or Burnt refers to those grains that have become severely discoloured. Affected grains appear dark brown, or in severe cases, blackened.

#### <u>Mould:</u>

Affected grains appear discoloured and visibly affected by mould.

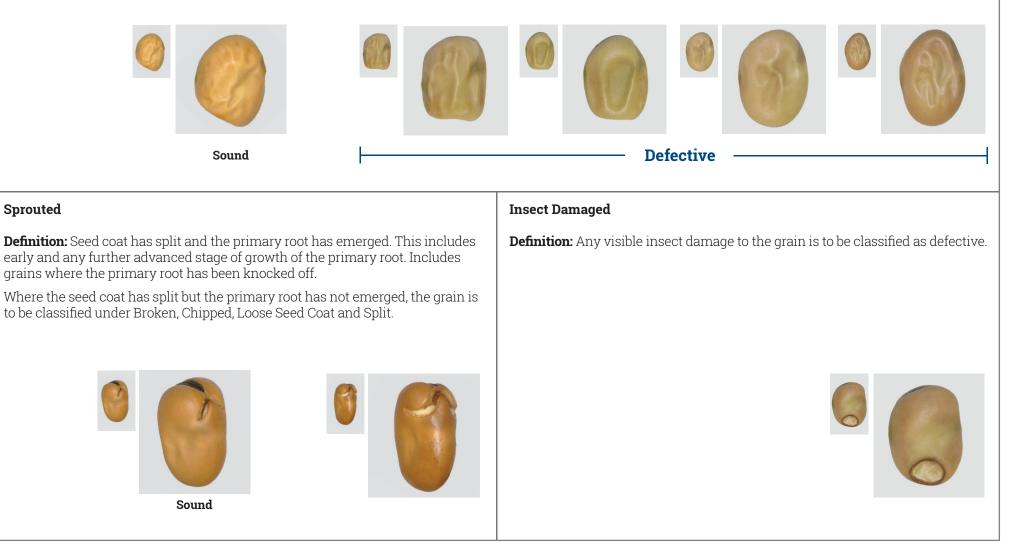
#### Diseased / Other Serious Visual Defects:

Refers to those grains that have become significantly discoloured and/or have a serious visual defect that is not otherwise listed in these Standards.



#### Shrivelled and Wrinkled

**Definition:** Visible damage to the seed coat or size and shape of grain whereby the grains are severely distorted and/or shrunken. Seed coats may show a level of discolouration depending on the extent of damage. Grains are often smaller than the majority in the sample.



#### Broken, Chipped, Loose Seed Coat and Split

Definition: Breakage, cracking, peeling or splitting of the seed coat or chipping and splitting of the kernel in various forms as follows -

#### Seed Coat:

- Split Seed Coat A split in the seed coat running more than half the entire length or across the entire width on one or both sides. Split may or may not be tightly adhering to the kernel.
- Skin Damaged A hole in the seed coat where more than 20% of the seed coat on any one side is missing.
- Loose Seed Coat (Peeling) Where the seed coat is visibly falling off the kernel to any extent and not adhering tightly to the kernel.
- Missing Seed Coat Where the entire seed coat is missing but the kernel remains intact.







(Peeling)



**Missing Seed coat** 

#### <u>Kernel:</u>

- Chipped (Scratched) A part of the kernel is damaged or removed.
- Broken A split kernel with the seed coat still attached.
- Split A split kernel with no seed coat attached.

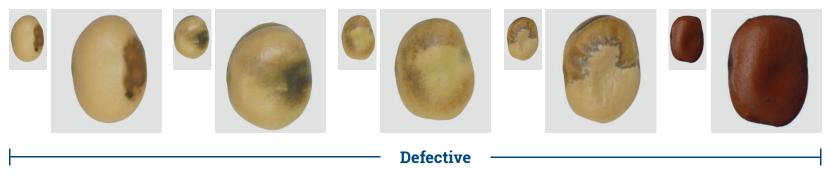


#### **Poor Colour**

**Definition:** Green is included in Poor Colour. Fungal Affected is included in Poor Colour. Frost Damaged, Stained is included in Poor Colour. Pea Seed Borne Mosaic Virus is included in Poor Colour.

Seed coats vary from grey, dark brown to black but may be depicted by other colours. Seed coats may be similar in appearance to various other defects such as Severely Damaged.

The photos below depict the minimum requirement of any colour to be classified as defective.



#### Green

**Definition:** Green is included in Poor Colour.

#### Seed Coat:

Seed coat appears intense green. It is recommended the kernel be inspected if immature grains are present.

#### <u>Kernel:</u>

Any level of green is classified as defective.



#### Issued: 1<sup>st</sup> August 2022

### FABA BEANS: COMMON DEFECTS

#### Fungal Affected (e.g. Ascochyta)

Definition: Fungal Affected is included in Poor Colour.

Lesions are generally visible to the naked eye and appear intense dark brown to black. The lesion may be similar in colour to Severely Damaged or Stained and Weather Damaged. A lesion may appear on one or both sides of the seed coat or kernel.

A lesion greater than 20% coverage on any one side of the seed coat is considered defective.

Any lesion of any size on the kernel is defective.



#### **Stained and Weather Damaged**

Definition: Stained and Weather Damaged is included in Poor Colour.


A general term used to describe visible damage to the seed coat that may or may not otherwise be defined or be distinguishable from other defects in these Standards. Weather Damage may also lead to a Loose Seed Coat or Shrivelled and Wrinkled.

#### Seed Coat:

Visible damage to the seed coat resulting in staining on the seed coat only. Seed coats may be discoloured or altered in size or shape.

#### <u>Kernel:</u>

Any damage to the kernel is classified as defective.



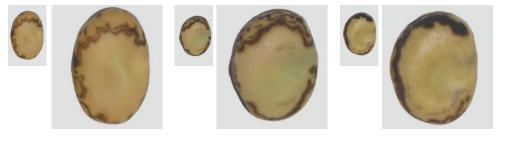
### FABA BEANS: COMMON DEFECTS

#### Pea Seed Borne Mosaic Virus

Definition: Pea Seed Borne Mosaic Virus is included in Poor Colour. Staining on the seed coat caused by the Pea Seed Borne Mosaic Virus.



Sound



Defective

# LENTILS, RED




Kernel

Sound

Whole Seed Sound

Note: Green Lentils are considered a contaminant in Red Lentils.



#### Shrivelled and Wrinkled

**Definition:** Visible damage to the seed coat or size and shape of grain whereby the grains are severely distorted and/or shrunken. Seed coats may show a level of discolouration depending on the extent of damage. Grains are often smaller than the majority in the sample.



Issued: 1<sup>st</sup> August 2022

#### Broken, Chipped, Loose Seed Coat and Split

Definition: Breakage, cracking, peeling or splitting of the seed coat or chipping and splitting of the kernel in various forms as follows -

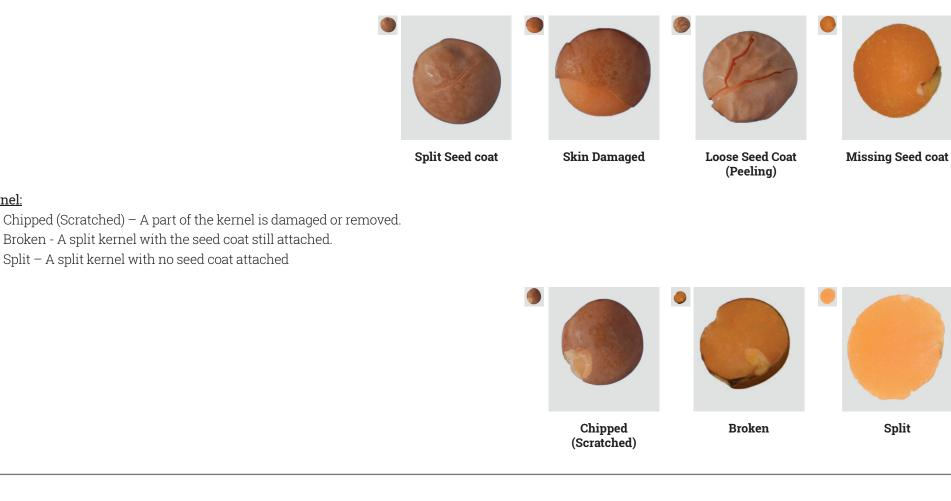
#### Seed Coat:

Kernel:

.

•

- Split Seed Coat A split in the seed coat running more than half the entire width or across the entire width on one or both sides. •
- Skin Damaged A hole in the seed coat where more than 20% of the seed coat on any one side is missing. .
- Loose Seed Coat (Peeling) Where the seed coat is visibly falling off the kernel to any extent and not adhering tightly to the kernel. ٠
- Missing Seed Coat Where the entire seed coat is missing but the kernel remains intact. ٠




35

#### **Insect Damaged**

**Definition:** Any visible insect damage to the grain is to be classified as defective.

#### Sprouted

**Definition:** Seed coat has split and the primary root has emerged. This includes early and any further advanced stage of growth of the primary root. Includes grains where the primary root has been knocked off.



#### Severely Damaged

**Definition:** Damage to the grain causing it to become severely discoloured. A grain exhibits one or more of the following characteristics -

#### Burnt / Heat Damaged:

Heat Damaged or Burnt refers to those grains that have become severely discoloured. Affected grains appear dark brown, or in severe cases, blackened.

#### Mould:

Affected grains appear discoloured and visibly affected by mould.

#### Diseased / Other Serious Visual Defects:

Refers to those grains that have become significantly discoloured and/or have a serious visual defect that is not otherwise listed in these Standards.





Mould

Mould



Burnt

#### Poor Colour (Seed Coat)

Definition: Fungal Affected is included in Poor Colour. Stained and Weather Damaged is included in Poor Colour.

Seed coats vary from dark brown to black, but may be depicted by other colours. Seed coats may be similar in appearance to various other defects such as Severely Damaged. Does not include Contrasting Colour.

Where any poor colour is present on the seed coat, it is recommended the kernel also be inspected.



#### Defective

#### Poor Colour Kernel - Dehulled Lentil

**Definition:** Poor Colour Kernel refers to excessive discolouration of the kernel often depicted as a green colour. Includes green, brown, black, yellow, bleached and chalky white kernels or any other discolouration.

#### **Blonde Kernel**

**Definition:** Kernels are not uniformly orange in colour. Kernels appear yellow. Seed coat must be removed to determine the presence on the kernel.



#### **Fungal Affected**

Definition: Fungal Affected is included in Poor Colour.

Lesions are generally visible to the naked eye and appear intense dark brown to black. The lesion may be similar in colour to Severely Damaged or Stained and Weather Damaged.

A lesion greater than 20% coverage on any one side of the seed coat is considered defective.

Any lesion of any size on the kernel is defective.



#### Stained and Weather Damaged

Definition: Stained and Weather Damaged is included in Poor Colour.

A general term used to describe visible damage to the seed coat or kernel that may or may not otherwise be defined or be distinguishable from other defects in these Standards. Seed coats and kernels may be discoloured or altered in size or shape. Weather damage may also lead to Loose Seed Coat or Shrivelled and Wrinkled.

Does not include Contrasting Colour.



### LENTILS, RED: CONTRASTING COLOURS

### **Contrasting Colours:** Lentil variety definition chart

Grains with a colour not falling within the "main and acceptable variety seed coat variation" as depicted within the GREEN section of the chart are to be classified as Contrasting Colour

#### PBA Blitz<sup>()</sup>

Contrasting Colour	Main and acceptable variety seed coat variation					Contrasting Colour
	e					
Pale	Typical grey	Grey-green	Slightly marbled	Medium marbled	Strongly marbled	

#### PBA Herald XT<sup>(b)</sup>

Contrasting Colour	Main and acceptable variety seed coat variation					Contrasting Colour
Pale	Typical grey	Grey-green	Slightly marbled	Medium marbled	Strongly marbled	Black (totally marbled)

#### PBA Hurricane XT<sup>(b)</sup>

Contrasting Colour	Main and acceptable variety seed coat variation					Contrasting Colour
Pale	Typical grey	Grey-green				

#### Aldinga

Contrasting Colour	М	Contrasting Colour			
		1. 2. 4 C	and the second s		
	Typical pale	Slightly marbled	Medium marbled	Strongly marbled	Grey (totally marbled)

39

# LUPINS, ANGUSTIFOLIUS



Lupin -Angustifolius Sound

Lupin -Albus Sound

Note: Albus Lupins are considered a contaminant in Angustifolius Lupins.



# LUPINS, ANGUSTIFOLIUS: COMMON DEFECTS

#### Broken, Chipped, Loose Seed Coat and Split

Definition: Breakage, cracking, peeling or splitting of the seed coat or chipping and splitting of the kernel in various forms as follows -

#### Seed Coat:

- Split Seed Coat A split in the seed coat running more than half the entire length or across the entire width on one or both sides.
- Skin Damaged A hole in the seed coat where more than 20% of the seed coat on any one side is missing.
- Loose Seed Coat (Peeling) Where the seed coat is visibly falling off the kernel to any extent and not adhering tightly to the kernel.
- Missing Seed Coat (Fully De-Coated WA) Where the entire seed coat is missing but the kernel remains intact.





Split Seed coat

Skin Damaged



Loose Seed Coat (Peeling)



Missing Seed Coat (Fully De-Coated- WA)

#### <u>Kernel:</u>

- Chipped (Scratched) A part of the kernel is damaged or removed.
- Broken A split kernel with the seed coat still attached.
- Split A split kernel with no seed coat attached



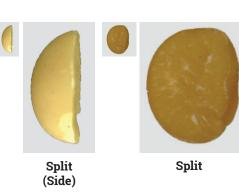
Chipped (Scratched)



Broken (Side)



Broken



#### **Manganese Deficiency**

**Definition:** Splitting of the seed coat to expose the kernel. It is not considered a defect provided no damage to the exposed kernel has occurred.



Sound

# LUPINS, ANGUSTIFOLIUS: COMMON DEFECTS

#### Shrivelled and Wrinkled

**Definition:** Visible damage to the seed coat or size and shape of grain whereby the grains are severely distorted and/or shrunken. Seed coats may show a level of discolouration depending on the extent of damage. Grains are often smaller than the majority in the sample.



#### **Insect Damaged**

**Definition:** Any visible insect damage to the grain is to be classified as defective.



# LUPINS, ANGUSTIFOLIUS: COMMON DEFECTS

#### Poor Colour (Discoloured-WA)

**Definition:** Seed coats vary from yellow to tan, dark brown to black, but may be depicted by other colours. Seed coats may be similar in appearance to various other defects such as Severely Damaged.







### LUPINS, ANGUSTIFOLIUS: COMMON DEFECTS

#### Severely Damaged

Definition: Damage to the grain causing it to become severely discoloured. A grain exhibits one or more of the following characteristics -

#### Burnt / Heat Damaged:

Heat Damaged or Burnt refers to those grains that have become severely discoloured. Affected grains appear dark brown, or in severe cases, blackened.

#### Mould:

Affected grains appear discoloured and visibly affected by mould. Does not include Phomopsis.

#### Diseased / Other Serious Visual Defects:

Refers to those grains that have become significantly discoloured and/or have a serious visual defect that is not otherwise listed in these Standards



Burnt

#### Sprouted

**Definition:** Seed coat has split and the primary root has emerged. This includes early and any further advanced stage of growth of the primary root. Includes grains where the primary root has been knocked off.

#### **Pickling Compounds or Artificial Colour**

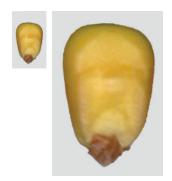
**Definition:** An unnatural surface colour and/or colour that rubs off. Any grains that are artificially coloured, regardless of intensity, are defective.

**Note:** This photograph is to illustrate artificial colour and appearance only. A **nil tolerance** applies to any pickling compounds, regardless of intensity or coverage or colour.





# MAIZE, FEED



Sound



### MAIZE, FEED: COMMON DEFECTS

#### Heat Damaged / Bin Burnt

**Definition:** Grains appear reddish brown, or in severe cases, blackened. Heat Damaged / Bin Burnt is included in the definition of Damaged.



#### **Insect Damaged**

**Definition:** Any visible insect damage to the grain is to be classified as defective.



#### Broken

Definition: Grains that have 1/4 or more missing from the Kernel.



Definition: Sprouted is included in Damaged.

Grains in which the covering of the germ is split and the shoot has broken through the seed coat. Grains that have had the germ knocked off or scalloped.






### MAIZE, FEED: COMMON DEFECTS

#### **Storage Mould**

**Definition:** Grains appear discoloured and visibly affected by mould. **Note:** If any musty odour is detected a nil tolerance applies.



#### **Fungal Affected**

#### **Definitions**:

#### Silk Cut:

Easily identified where the pericarp is split and the starch appears to be popping out of the kernel. Silk Cut is included in Damaged.

#### Starburst:

Best identified as spider web like streaks radiating down the kernel from the point of silk attachment. These streaks are corroded channels within the pericarp caused by fungal growth. Air in the channels breaks the transparency of the pericarp so the yellow aleurone beneath cannot be seen. Star Burst is included in the definition of Dead, Mouldy, Storage Mould.



Silk Cut

Star Burst

#### Dead

Definition: Grains that are at least 50% opaque.



### MAIZE, FEED: COMMON DEFECTS/CONTAMINANTS

#### **Pickling Compounds or Artificial Colouring**

**Definition:** An unnatural surface colour and/or colour that rubs off. Any grains that are artificially coloured, regardless of intensity, are defective.

**Note:** This photograph is to illustrate artificial colour and appearance only. A **nil tolerance** applies to any pickling compounds, regardless of intensity or coverage or colour.

#### Field Fungi

Definition: Included in Damaged.

Seed coat is greater than approximately 50% discoloured. The visible discolouration of affected grains can vary from dark grey, brown to black in colour.



#### **Kernel Red Streak**

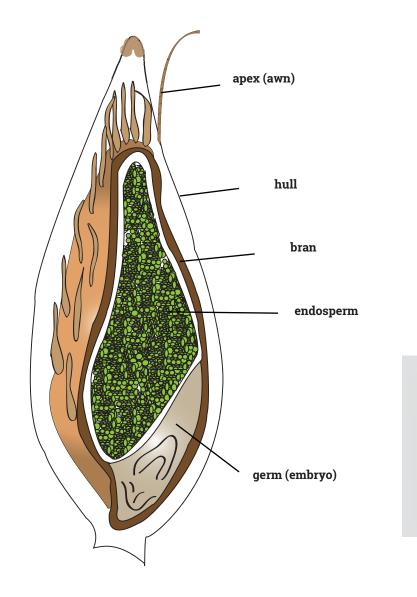
**Definition:** This is not a defect and kernels are considered sound when identified as Kernel Red Streak.





Sound

# OATS







**OATS: COMMON DEFECTS** 

#### Severely Damaged

**Definition:** Damage to the grain causing it to become severely discoloured. A grain exhibits one or more of the following characteristics -

#### Burnt / Heat Damaged:

Heat Damaged or Burnt refers to those kernels that have become discoloured. Affected grains appear dark brown, or in severe cases, blackened. May also appear discoloured under the husk on the groat.

#### Mould:

Affected grains appear discoloured and visibly affected by mould. Note that light Septoria discolouration similar to Mould is not included in the definition of Severely Damaged - refer to Stained Grains.

#### Diseased / Other Serious Visual Defects:


Refers to those kernels that have become significantly discoloured and / or have a serious visual defect that is not otherwise listed in these Standards. Does not include Field Fungi affected grains, refer to Field Fungi.

#### Field Fungi (Spotted Mould Affected-WA)

Definition: Individual kernels where the seed coat has grey to black spotting occurring anywhere on the grain.

Coverage greater than approximately 10% of the grain surface is considered defective, otherwise classified as sound.

Grains that are soft (that are not classified as Sappy) and/or emit a mouldy odour are to be classified as Objectionable Material.





Sound -Variety differs

Heat damaged

### **OATS: COMMON DEFECTS**

#### Stained Grains (Heavily Discoloured-WA) inc. Septoria (Except WA)

**Definition:** Grains where greater than approximately 50% of the grain surface is discoloured. Various colours may be exhibited such as brown to black.

Grains that are affected by Field Fungi or Mould are not included in the definition of Stained Grains.

Where staining has occurred, it is recommended the husk be removed and the Groat examined.

**Septoria:** A fungal infection that causes light to dark discolouration on the husk and/or groat.



Septoria

Septoria - Side

#### **Stained Groats**

**Definition:** This defect is checked where Stained Grains are present in the sample. Where this staining has occurred, it is recommended the husk be removed and the Groat examined.

Any discolouration from the normal colour of the Groat is defective.



### **OATS: COMMON DEFECTS**

#### **Insect Damaged**

#### Sprouted

**Definition:** Any visible insect damage to the grain is to be classified as defective.



**Definition:** The grain has begun the germination process. A kernel that is sprouted is one where the shoot is visibly seen growing out from the germ.



#### **Damaged Grains**

**Definition:** Grain with a quarter or more of the grain missing. This includes any mechanical damage to the germ.



#### Dry Green or Sappy

**Definition Dry Green:** Grain surface is distinctly green. Grains are usually dry and hard.


**Definition Sappy:** Grains are generally soft when pressed. They may or may not be green. Any level of sappiness is classified as defective.



#### Shot

**Definition:** The covering of the germ is split, but without further development of the shoot.







#### Severely Damaged

Definition: Damage to the grain causing it to become severely discoloured. A grain exhibits one or more of the following characteristics -

#### Burnt / Heat Damaged:

Heat Damaged or Burnt refers to those grains that have become severely discoloured. Affected grains appear dark brown, or in severe cases, blackened.

#### <u>Mould:</u>

Affected grains appear discoloured and visibly affected by mould.

#### Diseased / Other Serious Visual Defects:

Refers to those grains that have become significantly discoloured and/or have a serious visual defect that is not otherwise listed in these Standards.







Mould

#### Broken, Chipped, Loose Seed Coat and Split

Definition: Breakage, cracking, peeling or splitting of the seed coat or chipping and splitting of the kernel in various forms as follows -

#### Seed Coat:

- Split Seed Coat A split in the seed coat running more than half the entire width or across the entire width on one or both sides.
- Skin Damaged A hole in the seed coat where more than 20% of the seed coat on any one side is missing.
- Loose Seed Coat (Peeling) Where the seed coat is visibly falling off the kernel to any extent and not adhering tightly to the kernel.
- Missing Seed Coat Where the entire seed coat is missing but the kernel remains intact.



#### <u>Kernel:</u>


- Chipped (Scratched) A part of the kernel is damaged or removed.
- Broken A split kernel with the seed coat still attached.
- Split A split kernel with no seed coat attached.



#### Shrivelled and Wrinkled

Sprouted

**Definition:** Visible damage to the seed coat or size and shape of grain whereby the grains are severely distorted and/or shrunken. Seed coats may show a level of discolouration depending on the extent of damage. Grains are often smaller than the majority in the sample.



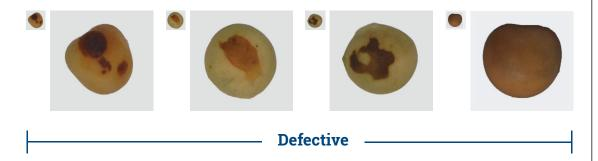
#### **Poor Colour**

**Definition**:

#### Seed Coat:

Seed coats vary from dark brown to black but may be depicted by other colours. Seed coats may be similar in appearance to various other defects such as Severely Damaged.

Where poor colour is present on the seed coat, it is recommended the kernel also be inspected.



#### <u>Kernel:</u>

Any level of discolouration on the kernel is classified as defective. Where green kernels exist, the level of green colouring classified as defective is shown in the photos below.



# SORGHUM



Sound




### **SORGHUM: COMMON DEFECTS**

#### Severely Damaged

**Definition:** Heat Damaged / Burnt, diseased or other serious visual defects. Kernels have become significantly discoloured. Grains appear dark brown or in severe cases, blackened.

#### Sprouted

**Definition:** The shoot is visibly extending from any part of the germ. Grains with pin holes are not included in this definition.



#### Insect Damaged

**Definition:** Any visible insect damage to the grain is to be classified as defective.



### **SORGHUM: COMMON DEFECTS**

#### Mould

**Definition:** Grains appear discoloured and visibly affected by mould.



#### Field Fungi

**Definition:** Kernels affected by the growth of fungi on the seed coat. The fungal growth can vary in colour from white, to grey, to black. It does not refer to the more serious Moulds.

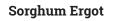


# SORGHUM: COMMON DEFECTS/CONTAMINANTS

#### Honeydew

**Definition:** Honeydew is acceptable if the grain is able to flow freely.

Honeydew is a sticky exudate produced by the sorghum plant in response to any predator attack, including Ergot. Honeydew oozes out of the flowers and drips onto leaves of the sorghum plant. It causes seeds to stick together and can make crops difficult to harvest and prevent harvested grain from running through equipment.



**Definition:** Any visible ergot to the grain is to be classified as defective.

Sorghum Ergot, *Claviceps africana*, may result in the accumulation of a grey/white fungal mass in empty seed glumes. *Cerebella spp.* is not a true ergot but is a fungus that often grows on the *Claviceps africana*, producing a large black mass. *Cerebella spp.* is included in Sorghum Ergot.

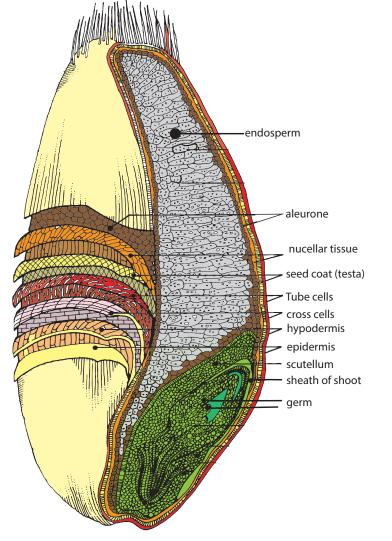




**Claviceps** africana

Cerebella spp.

# WHEAT





White Wheat Sound


Red Wheat Sound

Wheat Grain



### **WHEAT: DURUM**

#### Issued: 1<sup>st</sup> August 2022



#### Vitreous Kernels

**Description:** Vitreous grains will appear uniformly bright and translucent. Non vitreous grains will be dull and opaque, or will contain dark, opaque sections that are clearly visible within the remaining translucent section of the grain.

Bleached grains may be difficult to ascertain if they are vitreous.

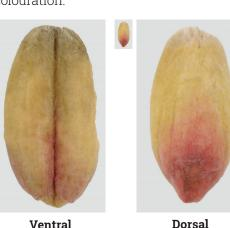


### WHEAT: COMMON DEFECTS

#### **Pink Stained**

**Definition:** Grains with distinct pink discolouration.

Grains that are pink but also contain a white to light grey fungal like discolouration over more than approximately 50% of the seed coat surface are to be classified as "White Grain Disorder / Head Scab".



#### **Insect Damaged**

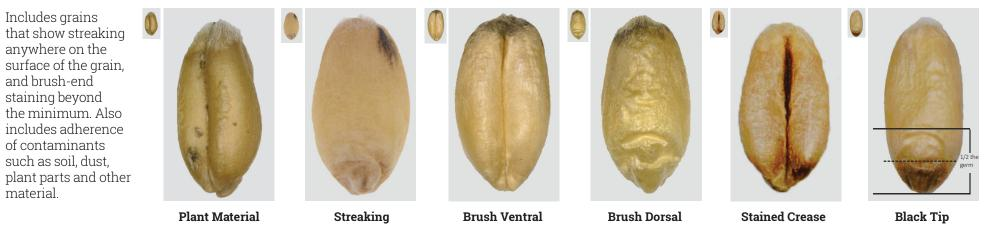
**Definition:** Any visible insect damage to the grain is classified as defective.



#### Stained

**Definition:** A distinct dark brown to black discolouration on the germ end that, in severe cases, may progress to other parts of the grain such as the crease. Grains are commonly referred to as "black point" or "black tip". Includes any staining beyond the minimum and up to 50% of the entire grain surface. For staining level greater than 50%, refer to Field Fungi.

Discolouration must be 50% or more of the germ



### **WHEAT: COMMON DEFECTS**

#### Distorted

**Definition:** Grains generally have the appearance of full sized kernels with little or no structure on both dorsal sides of the grain, and are typically grey to blue in colour. Does not include pinched grain.



#### Sprouted

**Definition:** The covering of the germ is split. It includes early and any further advanced stage of growth of the germ. Kernels exhibiting early stages of sprouting are those where the covering of the germ is split, but without further

development of the shoot.

Grains with pin holes are not included in this definition.



Sound - Pin Hole



Scalloped Not defective

#### Dry Green or Sappy

**Definition Dry Green:** Grain surface is distinctly green. Grains are usually dry and hard.

**Definition Sappy:** Grains are generally soft when pressed. They may or may not be green. Any level of sappiness is classified as defective.



Dry Green

### **WHEAT: COMMON DEFECTS**

#### Field Fungi

**Definition:** Individual kernels where more than half (50%) of the seed coat is discoloured. Discolouration can vary from dark grey, brown to black in colour. Grains that are approximately 50% or less discoloured are to be classified as Stained.



#### **Severely Damaged**

Definition: Damage to the grain causing it to become severely discoloured. A grain exhibits one or more of the following characteristics -

#### Burnt / Heat Damaged:


Heat Damaged or Burnt refers to those grains that have become severely discoloured. Affected grains appear reddish brown, dark brown or in severe cases, blackened.

#### <u>Mould:</u>

Affected grains appear discoloured and visibly affected by mould.

#### Diseased / Other Serious Visual Defects:

Refers to those grains that have become significantly discoloured and/or have a serious visual defect that is not otherwise listed in these Standards.



#### 67

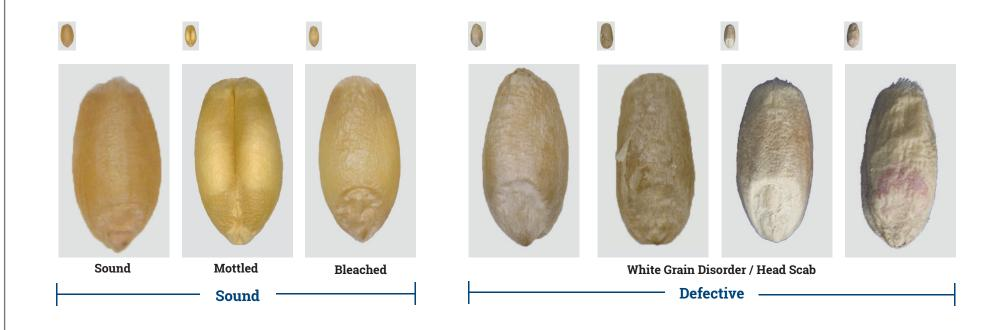
#### Issued: 1<sup>st</sup> August 2022

### **WHEAT: COMMON DEFECTS**

#### White Grain Disorder / Head Scab

**Definition:** Grains appear white to light grey but may also contain a pink discolouration. Discolouration must be over more than approximately 50% of the seed coat surface. If the discolouration is less than approximately 50% of the seed coat surface, grains may be classified as sound.

Grains may also appear flaky with a white discolouration or resemble tombstones.



### WHEAT: COMMON DEFECTS/CONTAMINANTS

#### **Ball Smuts**

**Definition:** Grains infected by the spores of the fungus Tilletia caries. Appearance of pale, plump, slightly oversized grains. Easily crushed between the fingers and contain a mass of black powder (spores) with a distinctive rotten egg smell. This may also be called Stinking Smut or Bunt.



#### Pickling Compounds / Artificial Colouring (Pickled Wheat-WA)

Definition: An unnatural surface colour and/or colour that rubs off. Any grains that are artificially coloured, regardless of intensity, are defective.

Note: These photographs are to illustrate artificial colours and appearance only. A **nil tolerance** applies to any pickling compounds, regardless of intensity or coverage.



# GRAIN TRADE AUSTRALIA

Postal Address: PO Box R1829 Royal Exchange NSW 1225

Email: admin@graintrade.org.au Web: www.graintrade.org.au

